

Welcome

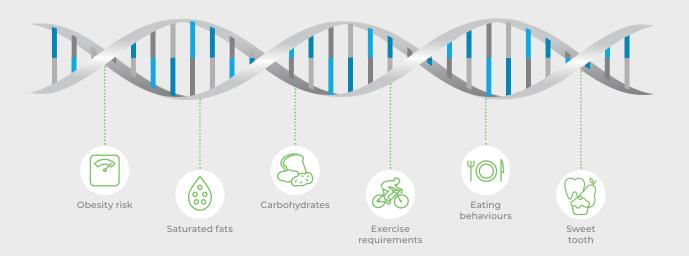
Example

to your DNA Diet report

Date of birth: Date reported: 20 Oct 2021 Sample number: DNAZA

Referring practitioner: Private Private

DNA Diet is a genetic test that offers insight into key areas that influence weight, guiding diet and exercise recommendations for improved outcomes.

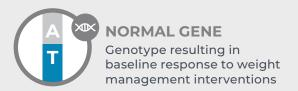


DNA Diet Example DNAZA Page 2 of 16

Genetics and personalised medicine

Genes are segments of DNA that contain the instructions your body needs to make each of the many thousands of proteins required for life. Each gene is comprised of thousands of combinations of "letters" (called bases) which make up your genetic code. The code gives the instructions to make the proteins required for proper development and function.

Genetic variations (small differences in our DNA) can affect the expression of a gene, thereby affecting metabolic processes that are important for maintaining cellular health and how we respond to environmental interventions such as diet, lifestyle, supplements, and medication. Knowledge of these genetic variations offers unparalleled insight into your biological systems, allowing your healthcare practitioner to recommend precise interventions aimed at helping you reach your goals and achieve optimal health.





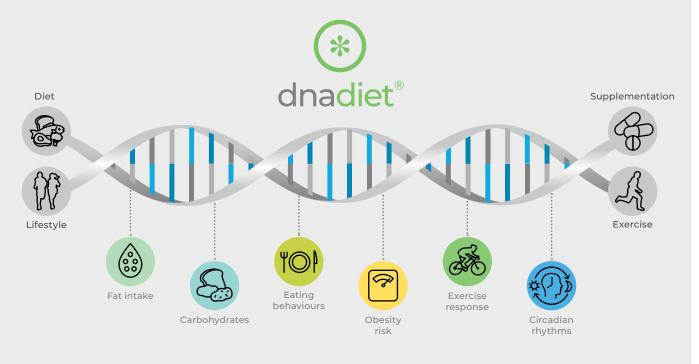
VARIANT GENE

Genotype resulting in altered response to weight management intervention and need for personalisation

Personalised medicine and weight management

Overweight and obesity is strongly related to risk for development of chronic diseases, from heart disease to type 2 diabetes and even certain cancers; however, the contributing factors toward obesity are extremely complex and weight management requires a multifaceted approach.

Precision nutrition is an emerging therapeutic approach that takes into account an individual's unique genetic code, as well as age, sex, and particular pathophysiological status. Personalised recommendations using this holistic approach to weight loss is essential to improve outcomes. This report provides you with valuable insights into individual priority areas that should be considered for successful and sustained weight management outcomes.



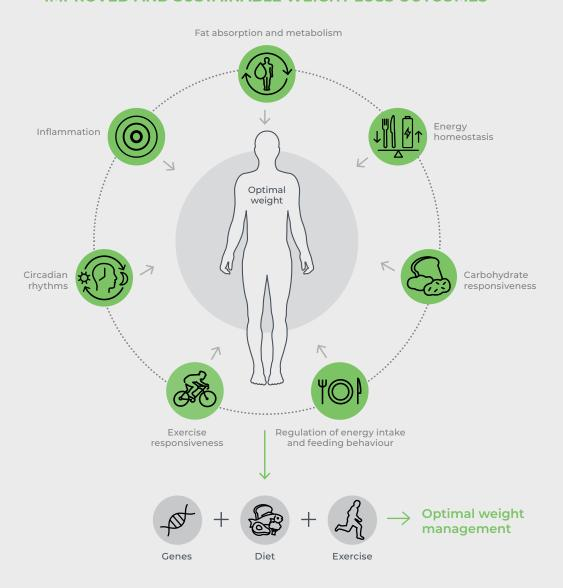
DNA Diet Example DNAZA Page 3 of 16

Understanding weight management

The majority (90% to 95%) of overweight and obesity is polygenic and multifactorial in nature. This means that whilst an individual's susceptibility to becoming overweight/obese has a strong genetic contribution, many other factors also play a significant role, including environmental exposure to toxins and stress, gut health, hormonal health and age, exercise behaviour, and dietary intake. Therefore, both genes and environment should be considered to better understand the mechanisms behind becoming overweight/obese.

There is substantial evidence to show that variants in genes associated with weight management are involved in different biological pathways, including the central nervous system, food sensing and digestion, adipocyte differentiation, insulin signalling, lipid metabolism, muscle and liver biology, and gut microbiota. A growing body of research suggests changes in adiposity and metabolic response to low calorie diets may be modified by genetic variants related to obesity, metabolic status, and nutrient preferences. This knowledge further supports the implementation of a holistic and personalised approach to weight management, taking into account an individual's unique genetic code and how he/she would respond to dietary, lifestyle and exercise interventions, thus improving motivation, compliance, and sustainable weight management outcomes.

DNA DIET PROVIDES INSIGHTS INTO KEY AREAS FOR IMPROVED AND SUSTAINABLE WEIGHT LOSS OUTCOMES



DNA Diet Example DNAZA Page 4 of 16

Result summary

Outcome: Diet type



Based on our analysis of your genes, we recommend a MEDITERRANEAN DIET plan as the best possible diet for you to manage your weight.

Outcome: Exercise requirements



A programme that includes 20 MET HOURS a week

Outcomes: Priority areas

CATEGORY	IMPACT
Obesity risk	
Exercise importance	
Carbohydrates as a barrier	
Saturated fat as a barrier	
Monounsaturated fat as a benefit	
Polyunsaturated fat as a benefit	
Sweet tooth	
Snacking and satiety	
Circadian rhythms	

DNA Diet Example DNAZA Page 5 of 16

Summary recommendations

Based on your priority area outcomes, we have provided summary recommendations for the key area's you should be focusing on for optimal weight management.

PRIORITY AREA 0 WHAT IS IT? WHAT SHOULD I DO?

DNA Diet Example DNAZA Page 6 of 16

Genotype results

BIOLOGICAL AREA	GENE NAME	GENE VARIATION	RESULT	GENE IMPACT
	ADIPOQ	-11391 G>A	GG	
	ADRB2	Arg16Gly	GG	
	APOA2	-256 T>C	СТ	
Fat absorption and metabolism	APOA5	-1131 T>C	TT	
	FABP2	Ala54Thr	GG	
	PPARG	Pro12Ala	CC	
	PLIN	11482 G>A	GG	
	UCP1	-3826 A>G	GG	
Energy homeostasis	UCP2	-866 G>A	GA	
	UCP3	55 C>T	CC	
	ADRB2	Gln27Glu	CG	
Carbohydrate	DRD2	rs1800497 C>T	CC	
responsiveness	SLC2A2	Thr110lle	CC	
	TAS1R2	lle191Val	GA	
	FTO	rs9939609	AT	
Regulation of energy intake and feeding behaviour	MC4R	V103I	TT	
	TCF7L2	rs7903146	CC	
Exercise responsiveness	ADRB3	Trp64Arg	TT	
Circadian rhythms	CLOCK	3111 T>C	TC	
(inflammation	TNFA	-308 G>A	AG	

DNA Diet Example DNAZA Page 7 of 16

Your diet plan

DNA Diet Example DNAZA Page 8 of 16

Your exercise plan

By now you will know the amount of exercise we recommend you do per week to maximise your chance of weight loss. This recommendation would have been given as MET HOURS. Below you will find a detailed explanation of exactly what MET HOURS are, and a guide to plan your exercise week to meet your recommended MET HOURS. Remember to consult your physician before embarking on a new exercise programme, and to stop exercising if you feel nauseous or short of breath.



What is a MET?

MET stands for Metabolic Equivalent Task. METs are a way to measure how much energy you burn up during any chosen physical activity. Every activity, from watching TV to going for a run, has a MET value. The more vigorous the activity, the higher the MET value.



What are MET HOURS?

Whereas METs are a way to measure the intensity of a particular activity, MET HOURS allow you to calculate how many hours of your chosen activities you need to do in a week.

Three easy steps to calculating your weekly MET HOURS score

Refer to your exercise requirements on page 4, and to the table of activities divided into light, moderate and vigorous intensity on page 9.

- Match your activity of choice to the exercise description to determine whether you are reaching your recommended amount of physical activity in MET HOURS. Try to balance high intensity sessions with light to moderate exercises to assist with recovery and decrease risk of injury and 'burning out'.
- Use this equation to calculate the MET HOURS for each activity:

MET VALUE x DURATION = MET HOURS SCORE (in hours)

For example, if you play singles tennis for 1 hour and 40 minutes (1.60 hours): 8 METS x 1.60 = 13 MET HOURS

To calculate your weekly MET HOURS SCORE:

Add the MET HOURS SCORE of each workout for that week

For example, if you played singles tennis for 1 hour and 40 minutes, ran for 30 minutes at a pace of 8 km/hour (8 x 0.5 = 4) and played 2 hours of golf ($4.5 \times 2 = 9$), then your weekly MET HOURS SCORE will be 26 (13 + 4 + 9)

Table of activities:

Exercise intensity for 1 hour of excercise:

exercise interisity for thour or execuse

LESS THAN 5 METS

LIGHT

MODERATE

HIGH

ETS : 5-9 METS

O 1 4	ETC.	A . I .	A D O \ / I	_
$\mathbf{q} \mathbf{N} \mathbf{n}$	\vdash \mid \subseteq	$\Lambda N N I I I$	ABOVE	_

EXERCISE DESCRIPTION	METS
Walking, 3.2km/hr, firm, flat ground	2.5
Cycling, less than 16km/hr, for leisure	3.4
Walking, 5.6km/hr, brisk pace, firm surface	3.8
Rowing, stationary, 50 watts, light effort	4
Water aerobics	4
Golf	4.5

EXERCISE DESCRIPTION	METS
Cycling, stationary, 100 watts, light effort	5.5
Boxing, punching bag	6
Cycling, stationary, 150 watts	7
Aerobics, high impact	7
Swimming, freestyle, moderate	7
Circuit training	8
Running, 8km/hr	8
Mountain biking	8.5
Stationary rowing, 150 watts	8.5

EXERCISE DESCRIPTION	METS
Stairmaster	9
Cycling, 22-26km/hr, vigorous	10
Running, 9.6km/hr	10
Swimming, treading water, fast	10
Stationary rowing, 200 watts, very vigorous	12
Rope jumping, fast	12
Squash	12



Talking during exercise is a reliable way to measure your exercise intensity:

- If you can talk without puffing at all, you're not pushing too hard and it's very likely a **light intensity** activity.
- · If you can talk but not sing, you're exercising at a moderate intensity.
- · If you can't talk without gasping, then you are exercising at a **high intensity**.



DNA Diet Example DNAZA Page 10 of 16

Area of activity and gene descriptions



Fat absorption and metabolism

This area of activity includes genes that are involved in absorption of dietary fat through to those genes that influence the transport of lipids in various forms, and the metabolism of fat as an energy source. The gene variants reported here contribute towards the priority areas of obesity risk, fat intake and weight loss response as well as exercise requirements.



ADIPOQ -11391 G>A

ADIPOQ encodes adiponectin, which is expressed in adipose tissue. Adiponectin is a protein hormone that modulates a number of metabolic processes, including glucose regulation and fatty acid oxidation. Obese subjects tend to have lower circulating levels of adiponectin. Individuals with the A allele tend to have higher levels of adiponectin and have been associated with improved obesity parameters. A allele carriers who consumed a diet that comprised more than 13% of total energy from mono-unsaturated fats had a lower BMI. Generally, G allele carriers have increased risk for obesity. GG genotype individuals better manage weight on a calorie-restricted diet. Continued follow-up and support is required.



ADRB2 Arg16Gly G>A

ADRB2 encodes for the adrenergic B receptor, which is involved in the mobilisation of fat from fat cells for energy in response to catecholamines and modulates lipolysis during exercise. The G allele has been associated with obesity, and G allele carriers are more likely to gain and regain weight and lose weight more slowly. These carriers are less able to mobilize fat stores in response to exercise. In these individuals it is important to emphasize diet for weight management as exercise may be less effective.



APOA2 265 T>C

Apolipoprotein A2 (APOA2), the second most abundant apolipoprotein in HDL, plays a complex and relatively undefined role in lipoprotein metabolism, insulin resistance, obesity, and atherosclerosis susceptibility. The CC genotype is associated with obesity and increased food consumption, especially total fat and saturated fat intake. When saturated fat intake is high the CC genotype is strongly associated with increased BMI and obesity. This diet-gene interaction may also play a role in insulin resistance (IR).



APOA5 1131 T>C

APOA5, encoding apolipoprotein A5, is involved in triglyceride metabolism and has strong interactions with influencing BMI. The T allele has been associated with greater weight and less weight loss, especially when on a high fat, high saturated fat diet.



FABP2 Ala54Thr G>A

Fatty acid binding protein 2 (FABP2) protein is found in the small intestine epithelial cells where it strongly influences fat absorption and metabolism. The A allele is associated with obesity, elevated BMI, increased abdominal fat, higher leptin levels, insulin resistance, higher insulin levels, and hypertriglyceridemia. A allele carriers have greater fat absorption and tend to have a slower metabolism, leading to a tendency for weight gain, slower weight loss and difficulty in losing abdominal fat. These individuals are advised to reduce saturated fat intake.



PLIN 11482 G>A

PLIN encodes for perilipin, also known as lipid droplet-associated protein, and associates with the surface of lipid droplets. Phosphorylation of perilipin is essential for the mobilization of fats in adipose tissue. A allele carriers are more weight loss resistant and show greater decrease in lipid oxidation rate than GG. When there is a higher intake of complex carbohydrates, the A allele shows protection against obesity. Avoid all refined carbohydrates.



PPARG Pro12Ala C>G

This protein is abundantly expressed in fat cells. It is a transcription factor activated by fatty acids and plays an important role in the expression of adipocyte-specific genes. The CG and GG genotypes are associated with increased risk for obesity, especially when exposed to an obesogenic environment. A sedentary lifestyle also contributes toward obesity risk in G allele carriers. To better manage weight, increase physical activity levels and implement a calorie restricted, controlled eating plan.



DNA Diet Example DNAZA Page 12 of 16



Energy homeostasis

This biological process involves the coordinated regulation of food intake and energy expenditure. The gene variants reported in this area strongly influence metabolic rate and contribute towards the priority areas of obesity risk as well as exercise requirements.



UCP's

The uncoupling proteins 1, 2 and 3 belong to the family of mitochondrial transporter proteins that allow protons to re-enter the mitochondrial matrix without phosphorylating ADP (adenosine diphosphate), thus uncoupling the connection between oxidative metabolism and energy production, releasing energy as heat. The uncoupling proteins may therefore play an important role in energy homeostasis. These proteins share structural similarities but are expressed in different tissues.



UCP1 -3826 A>G

Due to the possible weight loss resistance that G allele individuals may face, it is important to set realistic weight management goals, and focus on interventions that will improve the individual's ability to burn fat. Include more high intensity exercise, or interval training, in the weight management plan. Regular follow up and practitioner support will also help to improve weight management outcomes.



UCP2 -866 G>A

The A allele may offer protection against a higher BMI. It has been shown that by following a hypocaloric diet, UCP2 and UCP3 expression can be significantly increased in adipose and skeletal muscle cells. G allele carriers would therefore benefit from restricting total energy intake long-term, and engaging in regular physical activity.



UCP3 55 C>T

The T allele offers protection against a higher BMI. It has been shown that by following a hypocaloric diet, UCP2 and UCP3 expression can be significantly increased in adipose and skeletal muscle cells. C allele carriers would therefore benefit from restricting total energy intake.

DNA Diet Example DNAZA Page 13 of 16



Carbohydrate responsiveness

The genes reported in this area are involved in possible barriers to weight loss in response to carbohydrate intake. It is important to note that both the quantity and quality of carbohydrates may influence weight management outcomes. The gene variants contribute toward the priority areas of obesity risk, carbohydrate responsiveness, sweet tooth, and exercise requirements.



ADBR2 Gln27Glu C>G

The G allele has been associated with increased BMI and fat mass. Subjects with the CG and GG genotypes are less able to mobilise fat stores for energy and have been shown to have a greater risk of obesity and elevated insulin levels when carbohydrate intake is greater than 49%. Decreasing intake of carbohydrates has been shown to reduce insulin levels and is beneficial to weight management.



DRD2 C>T

DRD2 encodes for the dopamine receptor 2, which plays a major role in feelings of reward and eating behaviour. Foods rich in carbohydrates increase dopamine levels and this variant in the DRD2 gene has been linked to binge eating behaviour especially for carbohydrate-rich foods. Carriers of the T variant should be mindful of maintaining stable blood sugar levels, avoiding 'trigger foods' and limiting total carbohydrate intake, especially those from refined sources and sugar.



SLC2A2 Thr110Ile C>T

GLUT2, coded by the SLC2A2 gene, is a member of the facilitative glucose transport protein (GLUT) family and facilitates the first step in glucose induced insulin secretion, with the entry of glucose into the pancreatic β cell. Carriers of the T risk variant display an increased disposition to seeking out sweet foods and refined carbohydrates. Be mindful of maintaining stable blood sugar levels, and limit total carbohydrate intake, focusing only on low glycaemic index (GI) options.



TAS1R2 Ile191Val A>G

TAS1R2 gene encodes the sweet taste receptor, which affects food intake beyond the detection of sweet taste on the tongue and palate. Carriers of the A allele may be predisposed to having a 'sweet tooth' and seek out sweet and refined carbohydrate-rich foods more frequently, increasing susceptibility to being overweight. These individuals should avoid all processed sugar foods and sweetened beverages.

DNA Diet Example DNAZA Page 14 of 16



Regulation of energy intake and feeding behaviour

There is significant evidence to motivate that snacking and eating behaviour is highly heritable, which means that gene variants that you carry may increase your predisposition toward increased feelings of hunger and having a greater appetite, thus hindering weight loss. The good news is that the expression of these genes can be modified by taking action with personalised diet, lifestyle and exercise recommendations. The gene variants in this area contribute toward the priority areas of obesity risk, snacking behaviour, fat intake and weight loss response, as well as exercise requirements.



FTO T>A

The Fat-mass-and-obesity-associated (FTO) gene is present at high levels in several metabolically active tissues that regulate arousal, appetite, temperature, autonomic function, and endocrine systems. FTO plays a role in appetite regulation, and it is associated with energy expenditure, energy intake, and diminished satiety. The A allele has been associated with higher BMI, body fat percentage and waist circumference, especially in individuals with a sedentary lifestyle and a high fat intake. Modify the diet of A allele carriers to include a moderate amount of carbohydrate, increase monounsaturated fatty acid (MUFA) intake and decrease saturated fat. Regular physical activity is recommended.



MC4R T>C

MC4R is a strong obesity candidate gene significantly associated with energy intake and expenditure. The C allele is associated with higher intakes of total energy and dietary fat, as well as greater snacking in children and adults, greater hunger, and a higher prevalence of eating large amounts of food. Compliance with the Mediterranean style diet has been shown to yield better weight management results in C allele carriers. Increase intake of fibre-rich foods, do not skip meals, and implement mindful eating practices.



TCF7L2 rs7903146 C>T

Transcription factor 7-like 2 (TCF7L2) gene encodes a transcription factor that regulates blood glucose homeostasis and may operate via impaired glucagon-like peptide 1 secretion, which is stimulated more by fat than by carbohydrate ingestion. Individuals with the T allele, and more so the TT genotype, experience less weight loss than those with the CC genotype. Diet and exercise intervention is very important for T allele carriers to prevent weight regain and development of insulin resistance. T allele carriers lose more weight on a low fat, hypo-energetic diet compared to a high fat diet. A low glycaemic load (GL) diet and all interventions to manage insulin sensitivity are also recommended.

DNA Diet Example DNAZA Page 15 of 16



Exercise responsiveness

Increasing activity levels is a key component to a successful weight management outcome, however research suggests that some individuals require much higher levels of physical activity to mobilise fat stores, and the intensity and frequency of exercise becomes more important as a focus area to improve metabolic rate and achieve sustained weight loss. ADRB3 described below, together with other genes analysed in DNA Diet, contribute toward the priority areas of obesity risk and exercise requirements.



ADRB3 Trp64Arg T>C

The beta-3 adrenergic receptor (ADRB3) protein is expressed primarily in visceral adipose tissue where it is involved in the regulation of lipolysis. The C allele is associated with increased BMI and weight loss resistance. The higher risk of obesity among carriers of the C allele may be diminished by above average levels of vigorous physical activity.



Circadian rhythms

Your day-night cycle (i.e. when you are awake and when you go to and how well you sleep) plays a major role in regulating hormone levels such as insulin and cortisol, appetite control, weight management and overall health. Your genes plus your environment determine your unique circadian rhythm. The genetic variant reported in this area contributes toward the priority areas of obesity risk and carbohydrate responsiveness.



CLOCK 3111 T>C

Circadian Locomotor Output Cycles Kaput (CLOCK), an essential element of the human biological clock, is involved in metabolic regulation. Carriers of the C allele are less successful losing weight than the TT genotype. In addition, those with the C allele have reduced sleep, report morning fatigue and show an evening preference for activities, they also have higher ghrelin levels which regulates appetite, potentially altering eating behaviour and weight loss. These individuals should prioritize a healthy sleep routine.

DNA Diet Example DNAZA Page 16 of 16



Inflammation is an essential process in our body that helps with the normal functioning of the immune system, however when exposures to the contributors of inflammation is prolonged, such as with a Modern Western diet, high sugar intake and high stress levels, inflammation can become chronic. Weight gain has been linked with higher levels of inflammatory markers, and high inflammatory markers have been associated with poor weight loss outcomes. It is thus essential to control inflammation to achieve weight management goals. The genetic variant reported in this area contributes toward the priority areas of obesity risk and fat responsiveness.

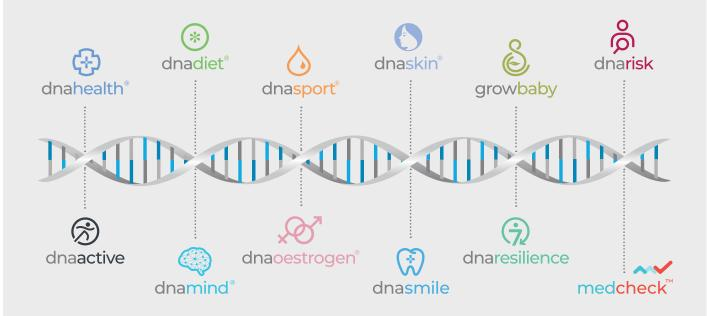


TNFA -308 G>A

Tumour necrosis factor- α (TNF α), a proinflammatory cytokine secreted by immune and fat cells and has been implicated in the development of obesity and insulin resistance. The A allele increases TNF α production and is associated with increased obesity risk especially when dietary fat intake is high. Weight management is imperative in managing inflammation.

A lifetime of optimal health awaits you

Your genes do not change, which means our laboratories will only ever need one cheek swab sample from you. Throughout your life, as your health goals and priorities change, we can continue to provide valuable health insights from this single cheek swab to support your unique health journey.



Our Commitment

DNAlysis Biotechnology is continuously developing new tests with the highest standards of scientific rigour. Our commitment to ensuring the ethical and appropriate use of genetic tests in practice means that gene variants are only included in panels once there is sound motivation for their clinical utility and their impact on health outcomes.



From the laboratories of:



For more information:

011 268 0268 | admin@dnalysis.co.za | www.dnalysis.co.za

Approved by:

Thenusha Naidoo - Medical Scientist Larisa Naguriah - Medical Technologist Danny Meyersfeld (PhD) - Laboratory Director

Risks and Limitations:

DNAlysis Biotechnology has a laboratory with standard and effective procedures in place for handling samples and effective protocols in place to protect against technical and operational problems. However as with all laboratories, laboratory error can occur, examples include, but are not limited to, sample or DNA mislabelling or contamination, failure to obtain an interpretable report, or other operational laboratory errors. Occasionally due to circumstances beyond DNAlysis Biotechnology's control it may not be possible to obtain SNP specific results.

Distributed by:





info@dnalife.healthcare | www.dnalife.healthcare